# Santa Fe



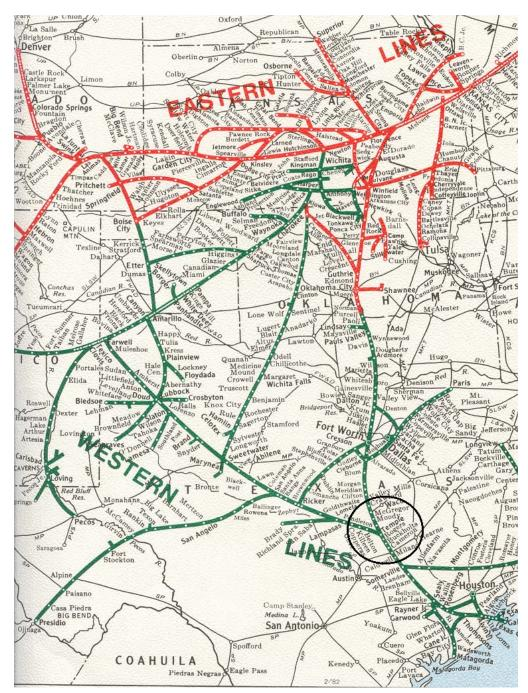
# Temple Southern Division Bulletin 8

**Trackage Diagrams** 

April 1, 1986

Prepared by David W. Moore
Information from ATSF Car Location Identity Codes (CLIC)

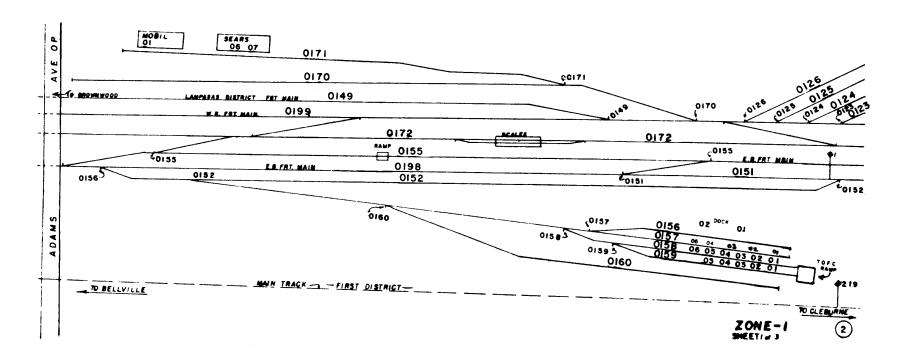
**Temple** – Temple was a major division point on the Southern Division. The First District ran from Cleburne to Temple. The Second District ran from Temple to Somerville. The Lampasas District went west from Temple to Brownwood.



#### ZONE ONE CTEMPLE 434000

012300	THROUGH	
012600	WEST YARD TRACKS SEE PAGE 3	
014900	LAMPASAS DISTRICT FRT MAIN	
015100	EAST BOUND FREIGHT LEAD	
015200	CABOOSE TRACK	
015500	OLD WORK LEAD	
015600	TOFC RAMP TRACK (3 CARS)	
015700	TOFC RAMP TRACK (3 CARS)	
015800	TOFC RAMP TRACK	
01	TOFC RAMP (6 CARS)	RAMP
015900	TOFC RAMP TRACK	
01	TOFC RAMP (5 CARS)	RAMP
016000	TEAM TRACK	OPEN
017000	CARTER SPUR	
017100	INDUSTRY TRACK	
01	MOBIL WHSE	DOOR
06	SEARS WHSE	DOOR
017200	SCALE TRACK	SCALE

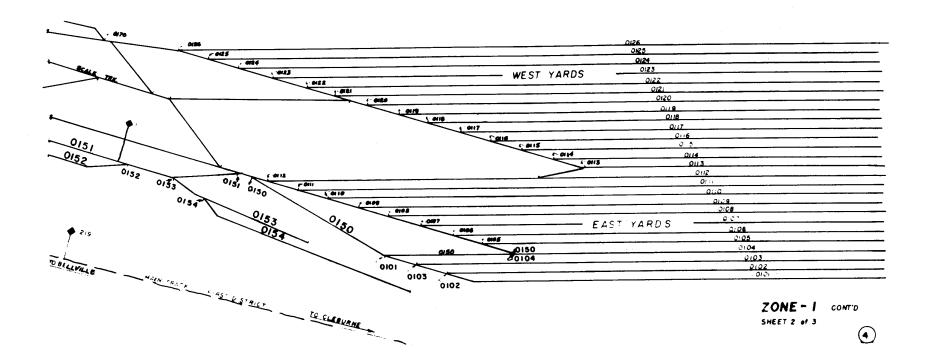
#### PAGE ONE



### ZONE ONE CTEMPLE 8218)

010100	OLD NO.	9 EAST TRACK	011800	OLD NO. 6 WEST TRACK
010200	OLD NO. 10	O EAST TRACK	011900	OLD NO. 7 WEST TRACK
010300	OLD NO. 1:	1 EAST TRACK	012000	OLD NO. 8 WEST TRACK
010400	OLD RUN AF	ROUND TRACK	012100	OLD NO. 9 WEST TRACK
010500	OLD NO.	1 EAST TRACK	012200	OLD NO. 10 WEST TRACK
010600	OLD NO. 2	2 EAST TRACK	012300	OLD NO. 11 WEST TRACK
010700	OLD NO.	3 EAST TRACK	012400	OLD NO. 12 WEST TRACK
010800	OLD NO. 4	4 EAST TRACK	012500	OLD NO. 13 WEST TRACK
010200	OLD NO. 5	5 EAST TRACK	012600	OLD NO. 14 WEST TRACK
011000	OLD NO. (	6 EAST TRACK	015000	OLD LITTLE RIP TRACK
011100	OLD NO. 3	7 EAST TRACK	015100	OLD CAB TRACK
011200	OLD NO. 8	8 EAST TRACK	015200	OLD CAB TRACK
011300	OLD NO.	1 WEST TRACK	015300	OLD INSIDE POCKET TRACK
011400	OLD NO. 2	2 WEST TRACK	015400	OLD OUTSIDE POCKET TRACK
011500	OLD NO. 3	3 WEST TRACK	017000	CARTER SPUR
011600	OLD NO. 4	4 WEST TRACK		
011700	OLD NO. 5	5 WEST TRACK		

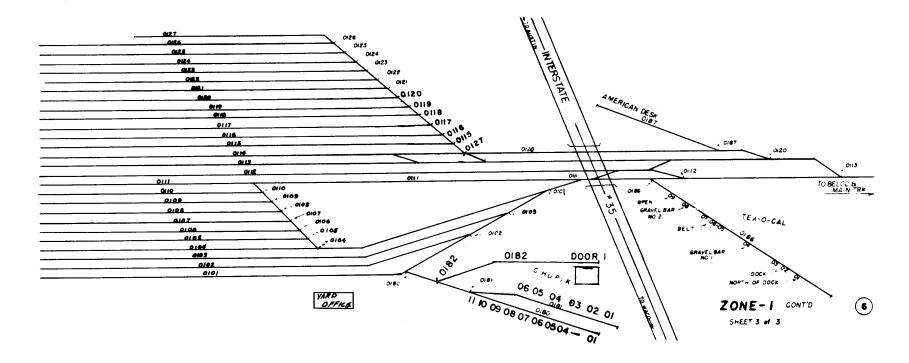
PAGE 3



#### ZONE ONE CTEMPLE 43400>

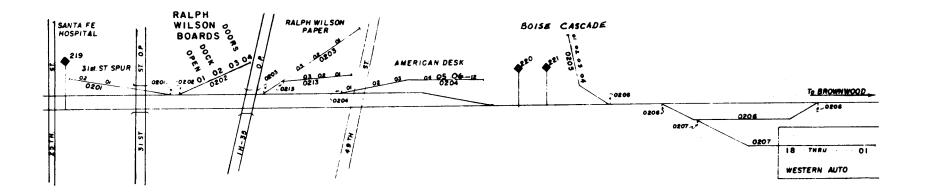
018000	TEMPLE PRODUCTS TRACK	018200	TEMPLE PRODUCTS SPUR	
01	TEMPLE PRODUCTS	OPEN 01	TEMPLE PRODUCTS	DOOR
02	TEMPLE PRODUCTS	OPEN 018600	TEX O CAL TRACK	
03	TEMPLE PRODUCTS	OPEN 01	TEX O CAL(NORTH END)	OPEN
04	TEMPLE PRODUCTS	OPEN 02	TEX O CAL LOADING	DOCK
05	TEMPLE PRODUCTS S	POUT 03	TEX O CAL	DOOR
06	TEMPLE PRODUCTS	OPEN 04	TEX O CAL	DOOR
07	TEMPLE PRODUCTS	OPEN 05	TEX O CAL	BELT
08	TEMPLE PRODUCTS	SHED 06	TEX O CAL	BELT
09	TEMPLE PRODUCTS	SHED 07	TEX O CAL	BELT
10	TEMPLE PRODUCTS	SHED OS	TEX O CAL GRAVELBAR	NO.2
11	TEMPLE PRODUCTS	OPEN 09	TEX O CAL	OPEN
018100	TEMPLE PRODUCTS TRACK	018700	AMERICAN DESK TRACK	
01	TEMPLE PRODUCTS S/DUST S	SPOUT 01	AMERICAN DESK	DOOR
02	TEMPLE PRODUCTS S/DUST S	SPOUT 02	AMERICAN DESK	DOOR
03	CHUPIK CORPN	OPEN 010100	THRU	
04	CHUPIK CORPN	DOCK 011200	EAST YARD TRACKS	
05	CHUPIK CORPN	DOOR 011300	THRU	
06	CHUPIK CORPN	DOOR 012700	WEST YARD TRACKS	

PAGE 5



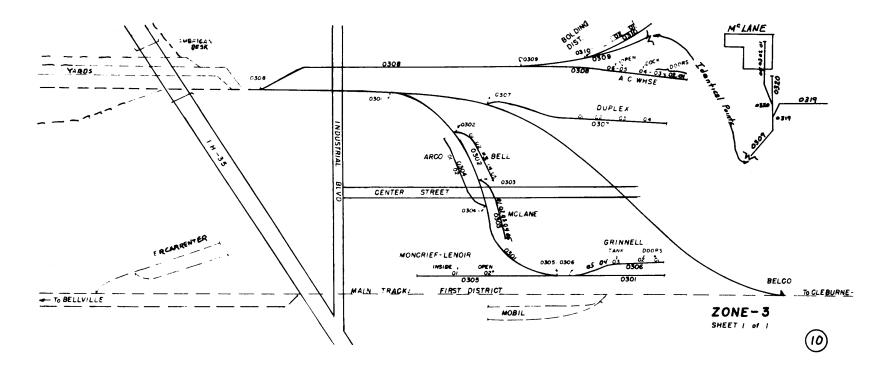
#### ZONE TWO CTEMPLE 43400>

020100	31ST STREET SPUR		020400	WILSON PLASTIC SPU	JR (CONT/D)
01	31ST STREET SPUR	OPEN	06	AMERICAN DESK	(DOCK)
02	31ST STREET SPUR		07	AMERICAN DESK	(DOCK)
020200	WILSON PLASTIC S	PUR	08	AMERICAN DESK	(DOCK)
01	WILSON PLASTIC	(BESTRITE)	09	AMERICAN DESK	(DOCK)
02	WILSON PLASTIC	(BESTRITE)	10	AMERICAN DESK	(DOCK)
03	WILSON PLASTIC		11	AMERICAN DESK	(DOCK)
04	WILSON PLASTIC		12	AMERICAN DESK	(DOCK)
020300	WILSON PLASTIC S	PUR	020500	LOWES SPUR	
01	WILSON PLASTIC		01	LOWES	(DOCK)
02	WILSON PLASTIC		02	LOWES	(OPEN)
-03	WILSON PLASTIC	(TANK SPOUT)	03	LOWES	(ASPHALT)
020400	WILSON PLASTIC S	PUR	04	LOWES	(OPEN)
01	WILSON PLASTIC	(Q LIME)	020400	RUNAROUND TRACK, N	IEW
02	AMERICAN DESK	(DOCK)	020700	WESTERN AUTO SPUR	
03	AMERICAN DESK	(1ST DOOR)	01	THRU 020718 WESTER	RN AUTO(DOCK)
04	AMERICAN DESK	(2ND BOOR)	021300	RALPH WILSON PAPER	R SPUR
05	AMERICAN DESK	(DOCK)	01	RALPH WILSON PAPER	(TANK SPOT)
			02	RALPH WILSON PAPER	(TANK SPOT)
PAG	E 7		03	RALPH WILSON PAPER	(TANK SPOT)



#### ZONE 3 (TEMPLE 43400)

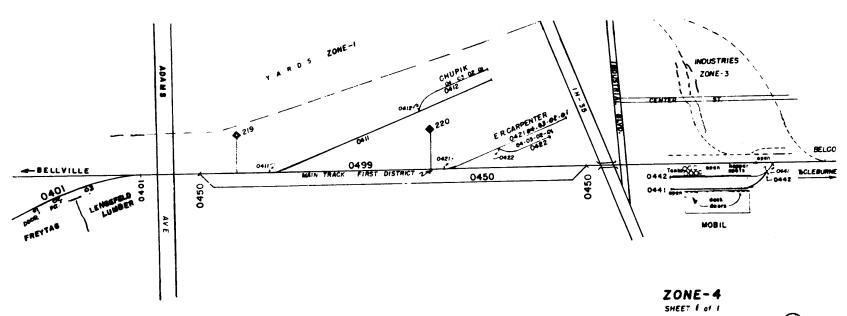
020100	LEAD TO GRINNELL	03	0600	ITT GRINNELL SPUR		030900	INDUSTRY LEAD	
					(8008)	031000	BOLDING DIST SPUR	
030200	ARTCO BELL NORTH TRACK		01	ITT GRINNELL	(DOOR)			BODE I
01	ARTCO BELL	OPEN	02	ITT GRINNELL	(DOOR)	01		DOCK)
02	ARTCO BELL	OPEN	03	ITT GRINNELL (HOPPER	SPOT)	02		DOCK)
03	ARTCO BELL	OPEN	04	ITT GRINNELL	(OPEN)	031900	STUE TRACK	
04	ARTCO BELL	OPEN	05	ITT GRINNELL	(OPEN)	032000	MCLANE CO. SPUR	
05	ARTCO BELL	OPEN 03	0700	DUPLEX PRODUCTS SPUR	1	01	MCLANE CO. (INSIDE )	DOCK)
030300	MCLANE CO. SPUR		01	DUPLEX PRODUCTS	(DOOR)	02	MCLANE CO. (INSIDE )	DOCK)
01	MCLANE CO.	DOOR	02	DUPLEX PRODUCTS	(DOOR)	03	MCLANE CO. (INSIDE )	DOCK)
02	MCLANE CO.	DOOR	03	DUPLEX PRODUCTS	(DOOR)	04	MCLANE CO. (INSIDE	DOCK)
03	MCLANE CO.	D00R	04	DUPLEX PRODUCTS	(DOOR)	032100	MCLANE CO. SPUR	
04	MCLANE CO.	DOOR 03	0800	A.C. WAREHOUSE SPUR				
05	MCLANE CO.	DOOR	01	MOBIL CO	(DOOR)			
030400	ARTCO BELL SOUTH TRACK	(	02	MOBIL CO	(DOOR)			
01	ARTCO BELL	DOOR	03	MOBIL CO	(DOOR)			
02	ARTCO BELL	DOOR	04	MOBIL CO	(DOOR)			
030500	MONCRIEF LENOIR SPUR		05	MOBIL CO	(OPEN)			
01	MONCRIEF LENGIR (INSIDE	SIED)	08	MOBIL CO	(OPEN)			
02	MONCRIEF LENGIR (OPEN	DOCK)						
PAG	E 9							



# ZONE 4 (TEMPLE 43400)

01 02 03 041100 01	FREYTAG FEED (HOPPER S LENGEFELD LBR CO ( TEMPLE PRODUCTS EAST TR	DOOR)         01           POUT)         02           OPEN)         044100           ACK         01           OPEN         THRU	MOBIL EAGT MOBIL (10 SPOTS)	nter insi Nter insi	DE DOCK DE DOCK SPOTS)	11 THRU 14 15 THRU	MODIL (4 SPOTS MOBIL MOBIL (3 SPOTS)	TRACK (CONT/D) (OPEN) (OPEN) (HOPPER SPOT)
04 041200 01 THRU 04 042100 01	TEMPLE PRODUCTS TEMPLE PRODUCTS EAST TR TEMPLE PRODUCTS TEMPLE PRODUCTS (4 SPOT	OPEN         11           ACK         THRU           DOOR         15           S)         16           DOOR         THRU           CK         21           DGCK         044200	MOBIL (5 SPOTS) MOBIL MOBIL (6 SPOTS) MOBIL		(DOCK) (DOCK) (DOOR) (DOOR)		MOBIL MOBIL MOBIL MOBIL TCS SIDING	(HOPPER SPOT) (DOOR) (DOOR) (TANK CARS) (MP 219)
	E.R. CARPENTER INSIDE		(10 SPOTS) MOBIL	(HOPPER				

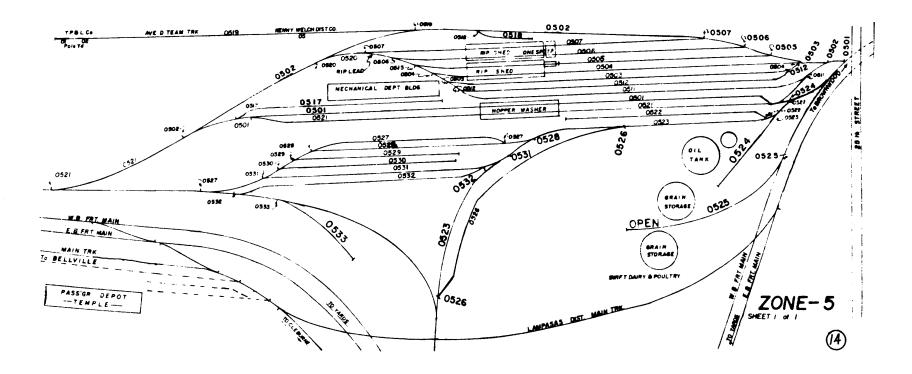
PAGE 11



ZONE 5 CTEMPLE 43400>

050100	HOPPER WASH TRACK	052000	EAST END RIP LEAD OFF TRACK 502
050200	OLD RIP NO.9	052100	HOPPER WASH TRACK
050300	OLD RIP NO.5	052200	OLD COACH YARD NO. 2
050400	OLD RIP NO.4	052300	ROUND HOUSE LEAD FROM WEST T
050500	OLD RIP NO.3 (WEST END ONLY)	052400	DIESEL OIL TRACK
050600	OLD RIP NO.2	052500	OLD OIL SPUR (FLETCHERS)
050700	OLD RIP NO.1	052600	OLD ROUNDHOUSE LEAD TO YARDS
051100	OLD RIP NO.7	052700	NO. 14 ROUNDHOUSE LEAD
051200		052800	NO. 13 ROUNDHOUSE LEAD
051700		052900	NO. 12 ROUNDHOUSE LEAD
051800	WHEEL SPUR	053000	SAND HOUSE TRACK
051900	AVENUE D TEAM TRACK (TEAM)	053100	NO. 11 ROUNDHOUSE LEAD
01	T.P.L. POLE YARD	053200	NO. 10 ROUNDHOUSE LEAD
02	T.P.L. POLE YARD	053300	OLD LIME SPUR
05	KENNY WELCH DISTR. (HAMMS BEER)		
05	COLIMIA METON DECIMENTO PETON		

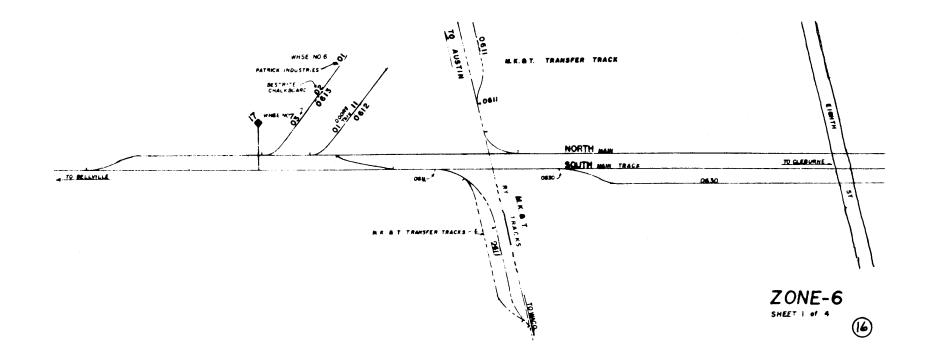
PAGE 13



# ZONE 6 CTEMPLE 43400>

061100	M.K.T TRANSFER TRACKS	
061200	TEMPLE COMPRESS TRACK TEMPLE COMPRESS	(DOOR)
	TEMPLE COMPRESS (11 SPOTS)	/ m.c.om \
11 061300	TEMPLE COMPRESS NEW COMPRESS TRACK	(DOOR)
01	PATRICK INDUSTRIES	(DOOR)
02	BESTRITE CHALK WAREHOUSE NO.7	(DOOR) (DOOR)
03 063000	LEAD TO TEMCO	,200,,,

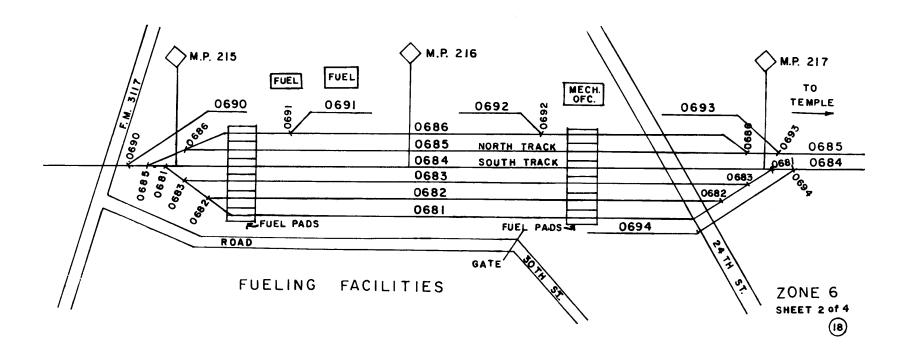
PAGE 15



#### ZONE & CTEMPLE 43400> \*\*\*\* FUEL FACILITIES \*\*\*\*\*

```
068100 TEMPLE FUEL TRACK NO. 1
068200 TEMPLE FUEL TRACK NO. 2
068300 TEMPLE FUEL TRACK NO. 3
068400 TEMPLE FUEL TRACK NO. 4 & SOUTH MAIN TRACK
068500 TEMPLE FUEL TRACK NO. 5 & NORTH MAIN TRACK
068600 TEMPLE FUEL TRACK NO. 6
069000 KNOWD SET OUT TRACK OF NORTH MAIN TRACK 0685
069100 30TH ST. SHORT SET OUT TRACK AT WEST FUEL PAD OFF TRACK 0686
069200 30TH ST. NORTH SET OUT TRACK AT EAST FUEL PAD OFF TRACK 0686
069300 NORTH SET OUT TRACK OFF TRACK 0685 AT MP 217.
```

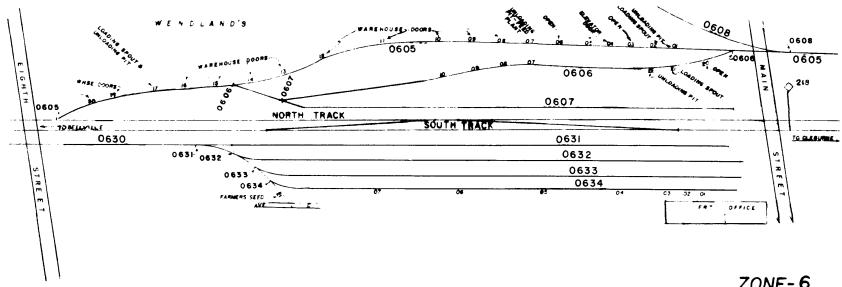
PAGE 17



#### ZONE 6 (TEMPLE 43400)

060500	WENDLAND WAREHOUSE	E TRACK	060500	WENDLAND WHSE TRACK (CONT/D)	063100	OLD FREIGHT HOUSE NO. 1
01	WENDLAND GRAIN	(PIT)	17	WENDLAND GRAIN LDG SPOT & PIT)	063200	OLD FREIGHT HOUSE NO. 2
02	WENDLAND GRAIN	(LDG.SPOUT)	18	WENDLAND GRAIN (OPEN AREA)	063300	OLD FREIGHT HOUSE NO. 3
03	WENDLAND GRAIN	(OPEN AREA)	19	WENDLAND GRAIN (DOOR)	063300	GROSSMAN FARM SVC(LEASED TRACK)
04	HENDLAND GRAIN	(DOOR)	20	WENDLAND GRAIN (DOOR)	063400	OLD FREIGHT HOUSE NO. 4
05	WENDLAND GRAIN	(D00R)	060600	WENDLAND OUTSIDE TRACK	01	PUBLIC DOCK (3 SPOTS AT DOCK)
06	WENDLAND GRAIN	(OPEN AREA)	20	WENDLAND GRAIN (4 SPOTS OPEN)	04	SECOND STREET ROAD CROSSING
07	WENDLAND GRAIN	(UNLDG.PIT)	21	WENDLAND GRAIN (LDG SPOUT)	05	EMPIRE FEED SPOUT (FLETCHERS)
08	WENDLAND GRAIN	(DOOR)	22	WENDLAND GRAIN (UNLDG PIT)	06	TEMPLE IRON AND METAL OPEN
09	WENDLAND GRAIN	(DOOR)	07	HENDLAND GRAIN (DOOR)	07	FOURTH STREET ROAD CROSSING
10	WENDLAND GRAIN	(DOOR)	THRU	WENDLAND GRAIN (4 SPOTS)		
11	WENDLAND GRAIN	(NO SPOT)	10	WENDLAND GRAIN (DOOR)		
12	WENDLAND GRAIN	(NO SPOT)	060700	HENDLAND GRAIN HOLD TRACK		
13	HENDLAND GRAIN	(NO SPOT)	060800	WENDLAND GRAIN SPUR OFFTRK 605)		
	WENDLAND GRAIN	(OPEN DOCK)		LEAD TRACK		
	HENDLAND GRAIN	(DOOR)				
	WENDLAND GRAIN	(DOOR)				
		(LDG, SPOUT)				

PAGE 19



ZONE 6 CTEMPLE 43400>

060100	BUSINESS CAR SPUR	(EAST TRACK)
060200	BUSINESS CAR SPUR	(WEST TRACK)
060300	CITY LUMBER SPUR	(OPEN TRACK)
060500	LEAD TO WENDLAND GRAIN	
045000	PASSENGER YARD TRACK NO. 5	

PAGE 21

